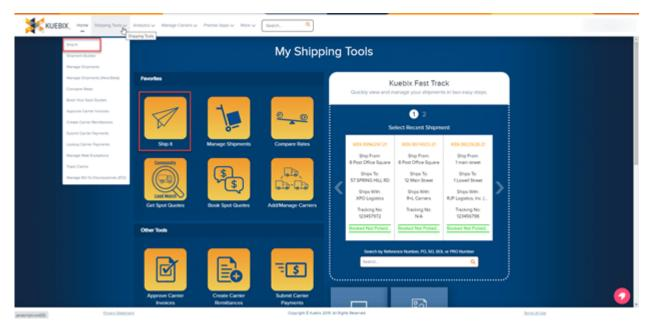
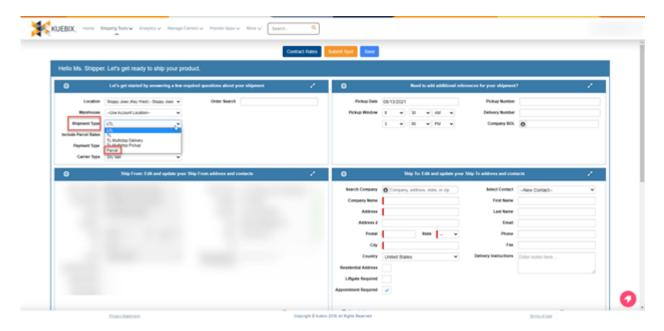
Creating Parcel Shipments

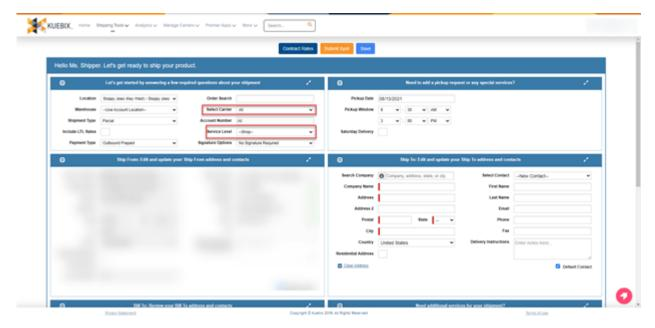
First hover your mouse to **Shipping Tools** and click **Ship It** or click the **Ship It** icon on the **Favorites**.



On the Ship It page please change the **Shipment Type** to **Parcel**.



We suggest for $\bf Select\ carrier$ and $\bf Select\ Level\$ should be $\bf All\$ and $\bf -Shop-.$



After filling in the rest of the shipment information, click **Contract Rates** to see your results.

Once you select the desired carrier rate, please reach out to the Carrier to schedule pickup if you do not already have regularly scheduled pickups.